

## 2019-2020 Adopted Budget Overview

Unrelenting pursuit of the extraordinary school experience

## Revenue and Expenditures



Total Revenue \$61,594,256 Expenditures \$61,594,256



LCFF Sources

87%

Personnel



Federal



Operations





1% Other


Property
Taxes

The Del Mar Union School District is a Community Funded District (Basic Aid), meaning local property tax revenue exceeds the Local Control Funding Formula

• Materials and •

Supplies

# Budget Highlights






\$14,146\* Expenditure per Student

\*Net of State STRS "on-behalf" contribution

\$3.87 Million
STEAM+ Specialists





\$374,000

Technology Projects

\$1.13 Million Facility Maintenance







Professional Learning

STRS and PERS Estimated Rate Increase:

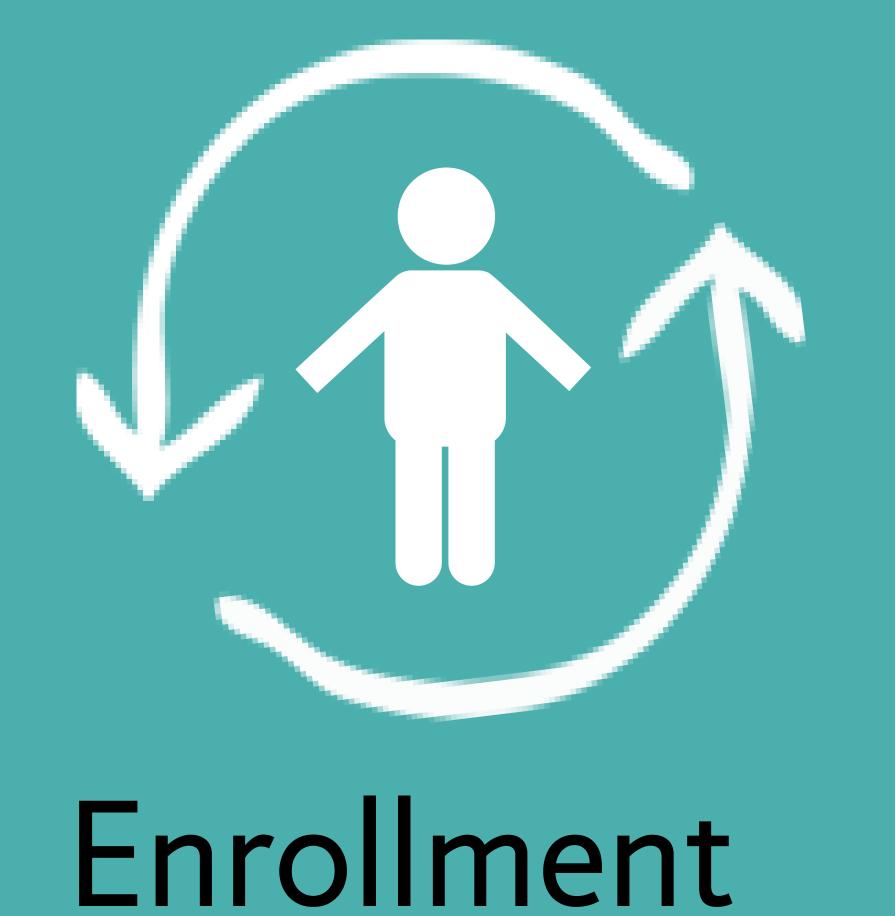
Year	2016-2017	2017-2018	2018-2019	2019-2020	2020-2021	2021-2022
STRS	12.58%	14.43%	16.28%	17.10%	18.40%	18.10%
PERS	13.89%	15.53%	18.06%	19.72%	22.70%	24.60%

## District Demographics

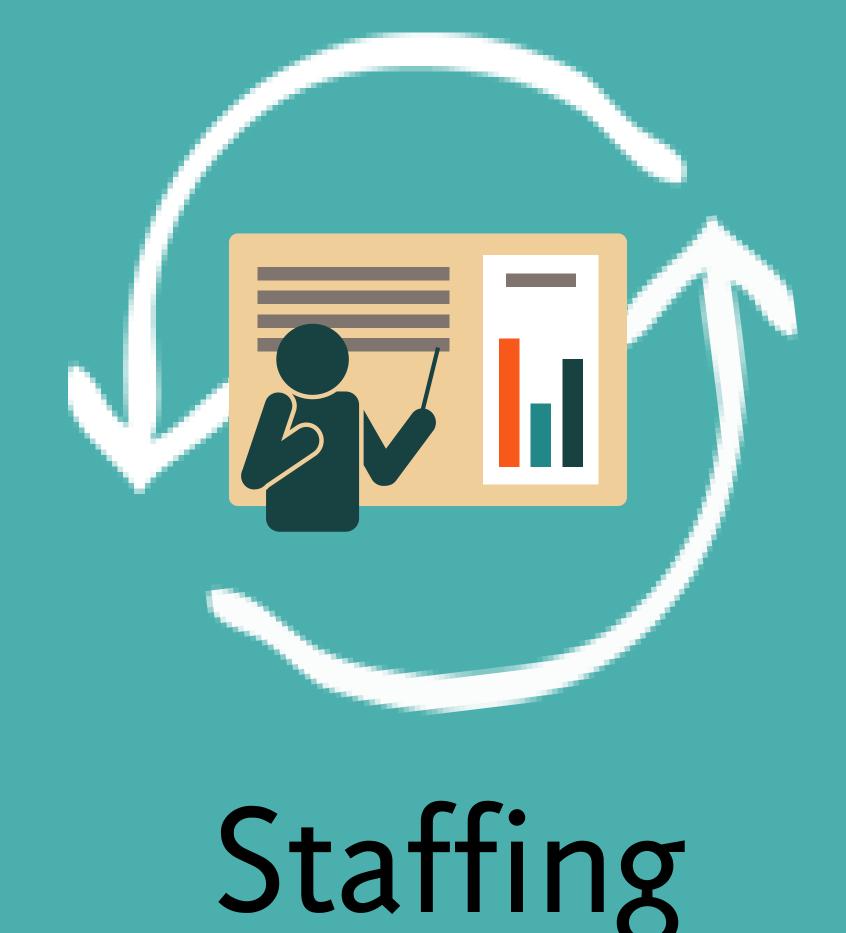


Attendance Matters! In School. On Time. Everyday. 97% Attendance





#### 4,195 Students, 4,082 Average Daily Attendance 16% Unduplicated

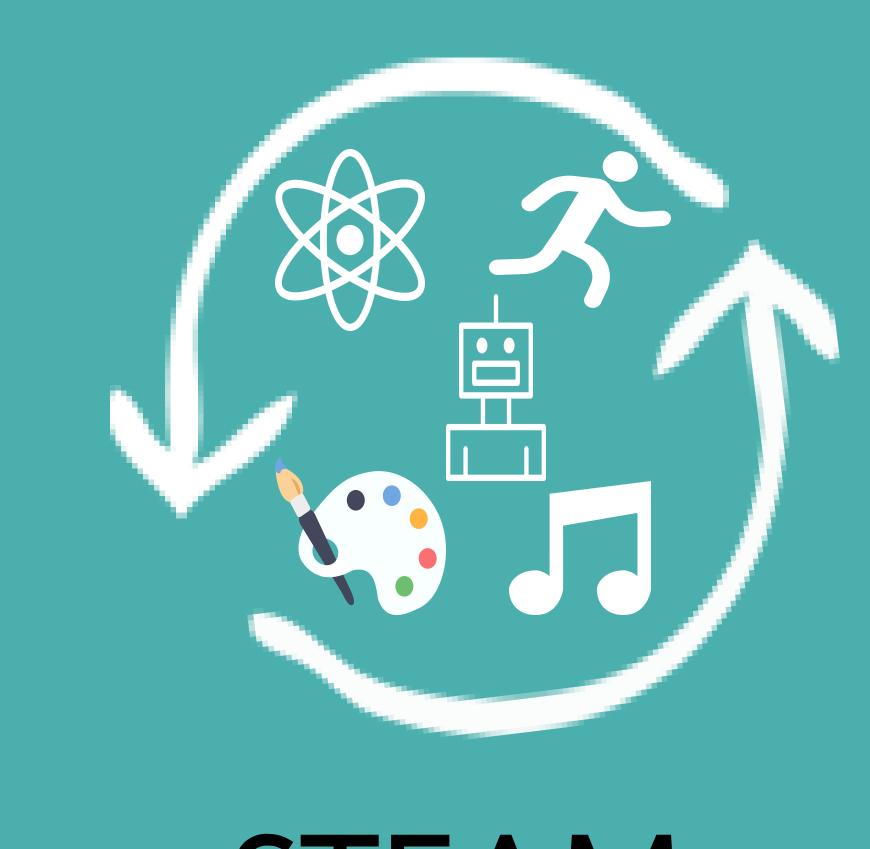


Certificated Staff: 265.4 Support Staff: 147.7 Administration: 24.2



Class Size

District Average 21:1 Grades K-3 26:1 Grades 4-6



#### STEAM+

Certificated Specialists in Science, Technology, Engineering, Art, Music, and PE

#### Reserves

\$1,002,664 Unassigned/Unappropriated \$1,847,828 3% Reserve for Economic Uncertainty \$9,239,140 Fund Balance Policy of at least 15% of Expenditures

